

Figure S1. Hb over time for both groups

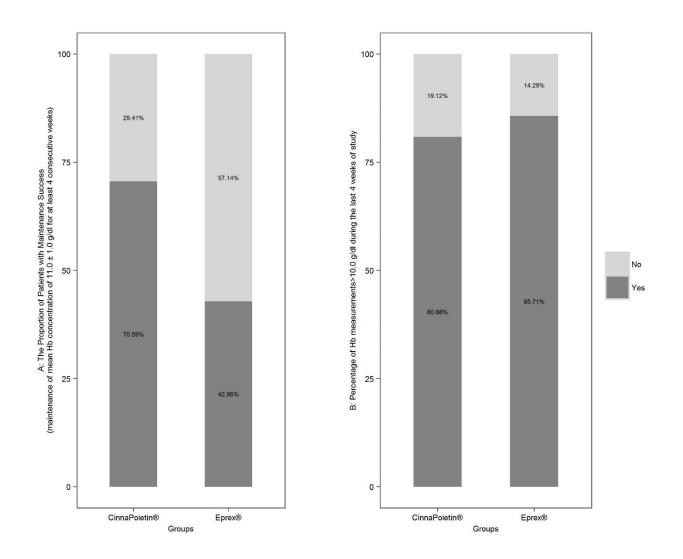
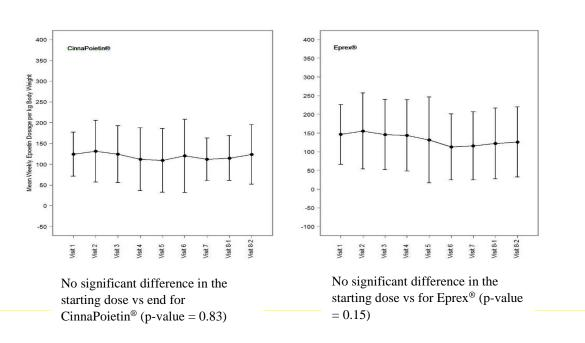
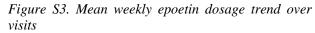


Figure S2. Proportion of patients with maintenance success and percentage of Hb measurments>10.0 gr/dl during the last four weeks.





Group	Route of administration	N (%)		
CinnaPoietin®	IV	25 (32.05)		
Eprex®	IV	23 (29.49)		
CinnaPoietin®	SC	53 (67.95)		
Eprex®	SC	55 (70.51)		

Table S1. Route of administration by group

Group	CinnaPoietin [®]		Eprex [®]		Total		Dunalma
	Ν	Mean±SD	Ν	Mean±SD	Ν	Mean±SD	P-value
Hgb	66	10.82±1.09	45	11.12±1.19	111	$10.94{\pm}1.14$	0.16
Hct	66	33.76±3.55	45	34.8±3.57	111	34.18±3.58	0.14
Ferritin	65	504.24±390.28	45	497.13±320.7	110	501.33±361.89	0.92
TSAT	64	27.75±11.75	45	46.54±64.97	109	35.51±43.43	0.06

Table. S2. Summarizing data on hemoglobin, hematocrit and iron status excluding patients with mean Hgb >=13